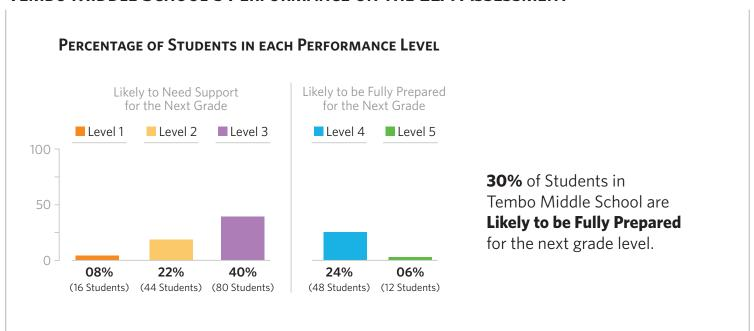
ENGLISH LANGUAGE ARTS SCHOOL REPORT

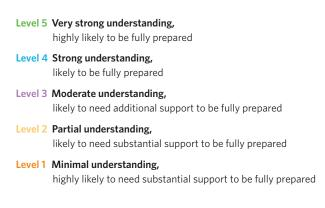
DOUGLAS MIDDLE SCHOOL

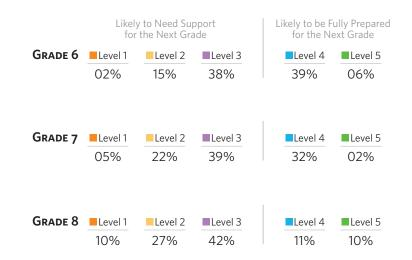
GRADES SERVED 6-8

Lincoln School District

TEMBO MIDDLE SCHOOL'S PERFORMANCE ON THE ELA ASSESSMENT







GRADE 6 ENGLISH LANGUAGE ARTS DETAILS

Likely to Need Support for the Next Grade

Level 1

02%

Likely to be Fully Prepared for the Next Grade

Level 3

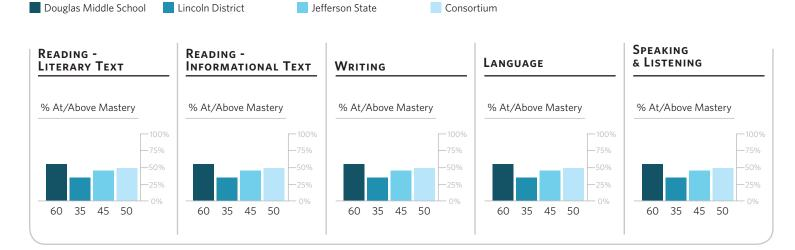
39%

Level 5

39%

06%

ENGLISH LANGUAGE ARTS SCORING CATEGORIES



Consortia:

Adams, Franklin, Hancock, Hamilton, Jefferson

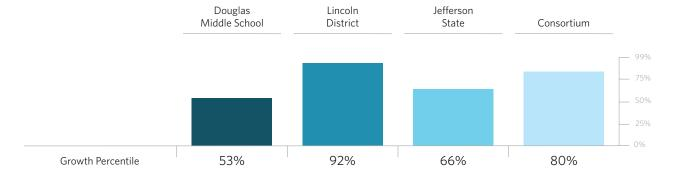
GRADE 6 PERFORMANCE COMPARED

Percent of 6th Grade students in each Performance Level.

	Douglas Middle School	Lincoln District	Jefferson State	Consortium
Level 5	02%	08%	14%	10%
Level 4	15%	20%	26%	22%
Level 3	38%	42%	38%	38%
Level 2	39%	18%	18%	20%
Level 1	06%	12%	04%	10%

GRADE 6 ELA GROWTH COMPARED

In 2017, students in Grade 6 showed growth, on average, that was the same or better than **53%** of other students across Jefferson State.



GRADE 7 ENGLISH LANGUAGE ARTS DETAILS

Likely to Need Support for the Next Grade

Level 1 Level 2 Level 3 39%

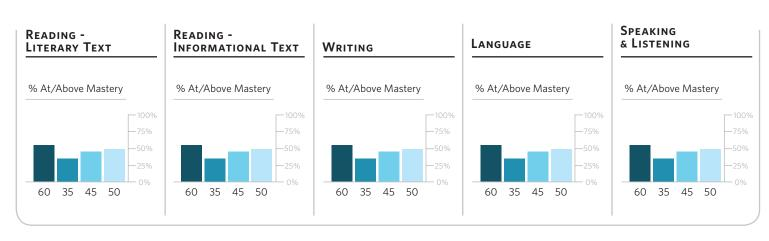
Likely to be Fully Prepared for the Next Grade

Level 4 Level 5

1Level 4 32% Level 5

ENGLISH LANGUAGE ARTS SCORING CATEGORIES





Consortium:

Adams, Franklin, Hancock, Hamilton, Jefferson

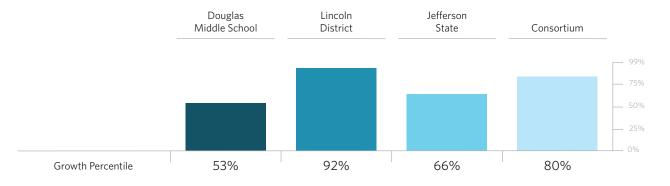
GRADE 7 PERFORMANCE COMPARED

Percent of 7th Grade students in each Performance Level.

	Douglas Middle School	Lincoln District	Jefferson State	Consortium
Level 5	05%	08%	14%	10%
Level 4	22%	20%	26%	22%
Level 3	39%	42%	38%	38%
Level 2	32%	18%	18%	20%
Level 1	02%	12%	04%	10%

GRADE 7 ELA GROWTH COMPARED

In 2017, students in Grade 7 showed growth, on average, that was the same or better than **53%** of other students across Jefferson State.



GRADE 8 ENGLISH LANGUAGE ARTS DETAILS

Likely to Need Support for the Next Grade

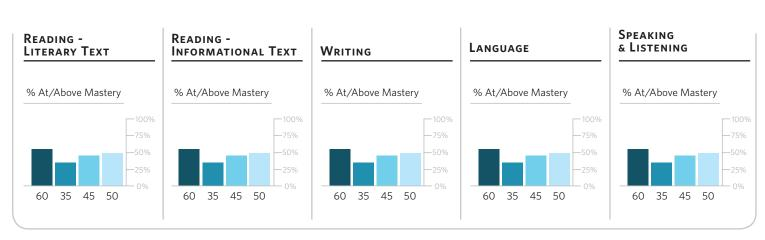
Level 1 Level 2 Level 3 42%

Likely to be Fully Prepared for the Next Grade

Level 4
11% Level 5

ENGLISH LANGUAGE ARTS SCORING CATEGORIES





Consortium:

Adams, Franklin, Hancock, Hamilton, Jefferson

GRADE 8 PERFORMANCE COMPARED

Percent of 8th Grade students in each Performance Level.

	Douglas Middle School	Lincoln District	Jefferson State	Consortium
Level 5	10%	08%	14%	10%
Level 4	27%	20%	26%	22%
Level 3	42%	42%	38%	38%
Level 2	11%	18%	18%	20%
Level 1	10%	12%	04%	10%

GRADE 8 ELA GROWTH COMPARED

In 2017, students in Grade 8 showed growth, on average, that was the same or better than **53%** of other students across Jefferson State.

